
SKID LIFT

LV & LVE SKID LIFTS





LVE SERIES



Accessory tables mount on top of the forks.



Forks lower to 3.3 in. for optimal clearance under skids.



LOCKING TOOT Drake IS



Twin heavy duty lifting chains provide a 2:1 lifting ratio for shorter lift stroke and reduced cylinder wear.

Bishamon skid lifts are rugged high-rise, fork style lifts that provide improved ergonomics and a functional ease of access for your workforce. By raising the top of the load to a convenient working height and providing easy mobility, skid lifts improve material handling productivity, increase efficiency and reduce potential worker injury - adding profit to your bottom line.

LV series skid lifts are available in eight models that include both wide and narrow fork widths and capacities to 2,200 lbs. Manual models have an integrated foot pump while a 12-volt DC power unit provides the lifting power on electric models. All models have variable raise and lower controls that allow the forks to be accurately positioned anywhere between the lower and upper travel limits. These versatile lifts have a dual functionality - not only do they lift and lower skids (open bottom, euro style pallets), the mobility feature allows the skids to be moved in and out of the work cell.

LV skid lifts are simple to operate, rugged and versatile and like all Bishamon products they are better by design. Twin heavy-duty lifting chains and a complete structural frame with captured rollers ensures superior stability and a lift that is capable of meeting today's demanding applications. Not only are they built SMART, they are built Bishamon TOUGH - for years of trouble free operation.

Bishamon

Bishamon Industries Corporation

5651 East Francis Street Ontario, California 91761-3601 (909) 390-0055 • (800) 358-8833 Fax (909) 390-0060

www.bishamon.com







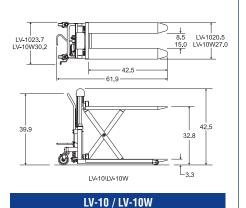


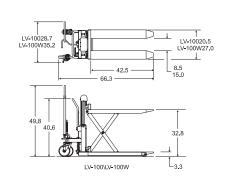


Warranty - Bishamon Industries Corp. ("Bishamon") warrants its products to be free from defects in material and workmanship for a period of one (1) year from the date of initial shipment. This warranty shall not apply to any misuse, mishandling, accident, shipping, alteration, or unauthorized repair of any Bishamon product or part. For complete details of warranty, please contact Bishamon at 800-358-8833.

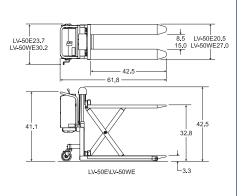


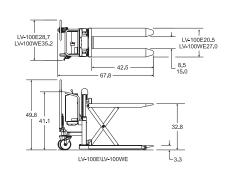
Working Harder To Make Your Life Easier





LV-100 / LV-100W





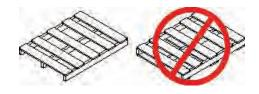
LV-50E / LV-50WE

LV-100E / LV-100WE

Selector Table for LV Series								
Model	Travel (inches)	Capacity (lbs.)	Overall Fork D Width (OD)	imensions (in.) Length	Fork He Lowered	eight (in.) Raised	Strokes or Lift Time (sec)	Shipping Weight (lbs.)
Manual Foot Pedal Pump Operated Models								
LV-10	29.5	1,000	20.5	42.5	3.3	32.8	50	300
LV-10W	29.5	1,000	27.0	42.5	3.3	32.8	50	325
LV-100	29.5	2,200	20.5	42.5	3.3	32.8	48	350
LV-100W	29.5	2,200	27.0	42.5	3.3	32.8	48	375
Battery Operated Models								
LVE-50E	29.5	1,100	20.5	42.5	3.3	32.8	7	340
LVE-50WE	29.5	1,100	27.0	42.5	3.3	32.8	7	370
LVE-100E	29.5	2,200	20.5	42.5	3.3	32.8	7	440
LVE-100WE	29.5	2,200	27.0	42.5	3.3	32.8	7	460

Note: Specify DC for 12v DC power unit with charger and battery or AC for 115v AC power unit.

DISTRIBUTED BY:



Standard Features

- · Easily accessible hand controls
- Heavy gauge steel and sturdy welds throughout
- · Steel lifting forks
- Twin heavy duty lifting chains with a 2-to1 lifting
- Lower captured roller channel provides increased stability
- 180 degree rotating steering handle on LV-100 models
- Polyurethane wheels with quality bearings
- Superior hydraulic systems proven on a range of Bishamon lift products
- · Quality baked enamel finish
- Optional table top accessory converts skid lift to a mobile lift table / work station

Additional Features on LVE Models

- Easily accessible up/down lever hand control
- · Automatic battery charger
- · 12 volt, deep cycle battery



Bishamon Industries Corporation

5651 East Francis Street Ontario, California 91761-3601 (909) 390-0055 • (800) 358-8833 Fax (909) 390-0060